



Siedle Group

NOVOHALL Rotary Sensor Non-contacting

RSX-7900

Heavy Duty CANopen

Mobile Applications







Special Features

- Very robust design for extreme environmental conditions
- High shaft load 300 N
- Non-contacting, magnetic encoder
- Measuring angles up to 360° in one and multi-channel versions
- Enhanced corrosion protection due to anodized aluminum
- housing and stainless steel shaft, salt spray resistant
- Excellent linearity
- High resolution to 14 bit
- Unlimited mechanical rotation
- Absolutely impermeable to splash-water IP6K9K
- High temperature resistance to -40...+105°C
- Long life > 100 million movements, even in vibration mounting positions

• For highest EMC requirements such as ISO pulses and interference fields according to ISO 11452 and ECE directive

Applications

- Position measurement in steering systems
- Pivotable vehicle bracings
- Transport systems with several steered axes
- Construction and agricultural machinery

The angle sensor RSX-7900 is designed for use in mobile applications under extreme environmental conditions. The sensor is suitable for a continuously ambitous operating.

The robust full metal housing with a double ball bearing stainless steel shaft and a superior seal concept protects the sensor against various environmental influences.

The high accuracy and reliability of the magnetic angle measurement are further features.

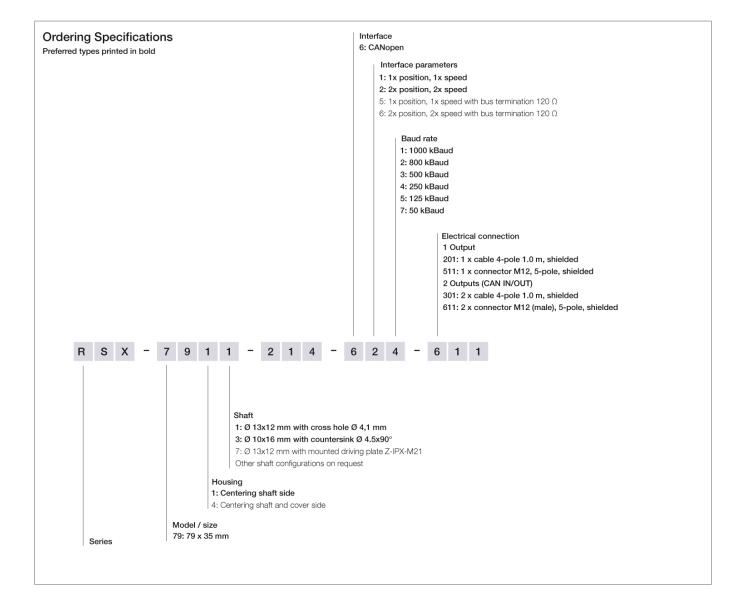
The robust but compact design allows direct mounting of the sensor without additional protective measures.

A variety of shaft versions allows guidance via lever arm or other driving elements.

Description			
Material	Housing: aluminium, anodized, AIMgSi1, salt spray resistant		
	Shaft: stainless steel X10CrNiS18-9 1.4305		
Mounting	With 4 screws M6, screw-in depth 15 mm min.		
Fastening torque of mounting	800 ± 100 Ncm		
Bearing	Double angular ball bearing		
Electrical connection	Connector M12x1, A-coded / Cable with cable screw connection, 4x 0.5 mm² (AWG 20), TPE, shielded		
Mechanical Data			
Dimensions	See dimension drawing		
Dimensions	See dimension drawing 360° continuous		
Dimensions			
Dimensions Mechanical travel	360° continuous		
Dimensions Mechanical travel Permitted shaft load	360° continuous		
Dimensions Mechanical travel Permitted shaft load static or dynamic	360° continuous 300 N (axial / radial)		

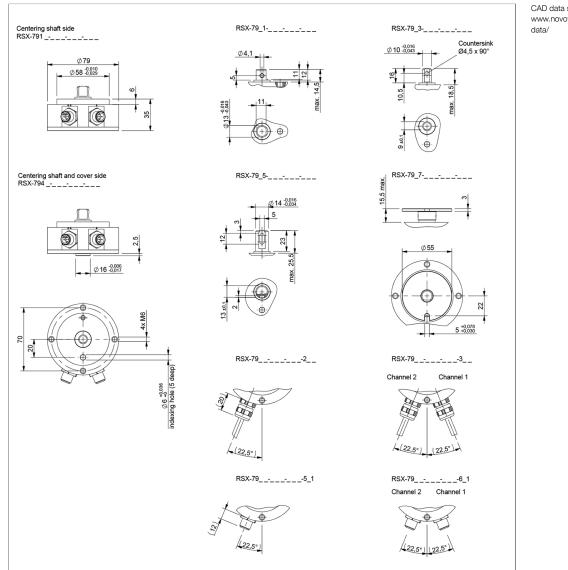


Ordering Specifications





Drawing







When the flattening of the shaft points towards the indexing hole, the sensor is near the electrical center position.



Technical Data CANopea

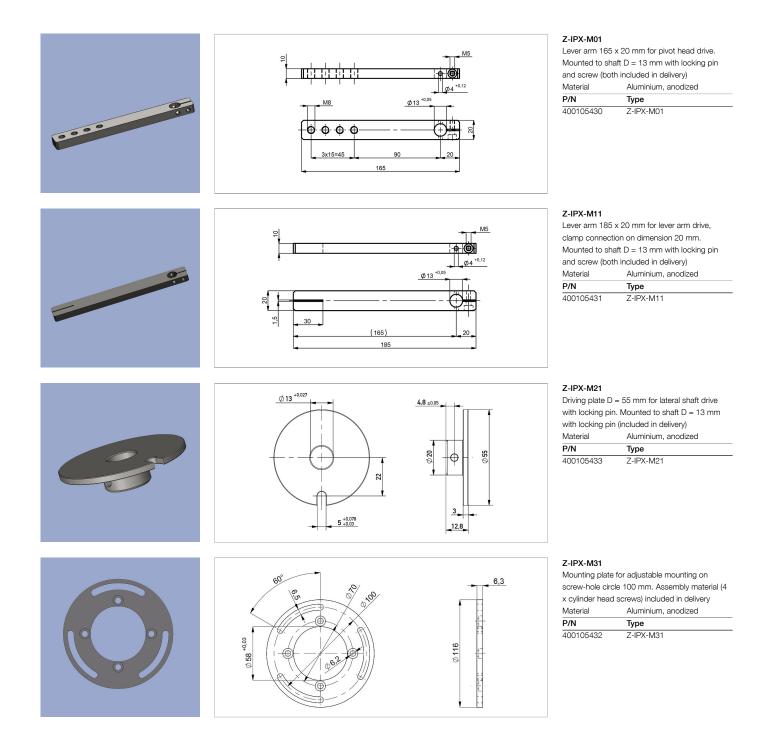
Туре	RSX-79214_6
Measured variables	Position and speed
Measuring range	360°
Number of channels	1/2
Protocol	CANopen protocol to CiA DS-301 V4.2.0, Device profile DS-406 V3.2 Encoder Class C2, LSS services to CiA DS-305 V1.1.2
Programmable parameters	Position, speed, cams, working areas, rotating direction, scale, offset, node ID, baud rate
Node ID	1 127 (default 127)
Baud rate	50 1000 kBaud
Update rate	1 KHz
Resolution position (across 360°)	14 bits
Resolution speed	360°/2^14 ≈ 0.022°/ms
Absolute linearity	1 Channel: ±0.5 %FS, 2 Channels: ±0.85 %FS
Repeatability	≤±0.36°
Hysteresis	≤ ±0.36°
Temperature error	±0.2 %FS
Supply voltage Ub	12/24 VDC (8 34 VDC)
Current consumption w/o load	≤ 100 mA
Overvoltage protection	45 VDC (permanent)
Polarity protection	yes (supply lines)
Short circuit protection	yes (output vs. GND and supply voltage up to 40 VDC)
Insulation resistance (500 VDC)	≥ 10 MΩ
Cross section	0.5 mm ² (AWG 20)
Bus termination internal	120 Ω (optionally)
Environmental Data	
Max. operational speed	50 rpm
Vibration IEC 60068-2-6	20 g, 5 2000 Hz, Amax = 0.75 mm
Shock IEC 60068-2-27	50 g, 6 ms
Protection class ISO 20653	IP67 / IP6K9K (connector M12: IP67)
Operating temperature	-40 +105°C
Life	> 100 Mio. movements
Functional safety	If you need assistance in using our products in safety-related systems, please contact us
MTTF (IEC 60050)	413 years (one-channel) or 303 years (two-channel, per channel)
EMC Compatibility	
ISO 10605 ESD (Handling/Component)	8 kV
ISO 11452-2 Radiated HF-fields	100 V/m
ISO 11452-5 Radiated HF-Fields, stripline	200 V/m
CISPR 25 Radiated emission	Level 4
ISO 7637-2 Pulses on supply lines	(1, 2a, 2b, 3a, 3b, 4, 5) Level 3
ISO 7637-2 Transient Emissions	Level 3
ISO 7637-3 Pulses on output lines	Level 4
EN 13309 Construction machinery	
Emission/immunity E1	acc. to ECE-R10

Connection Assignment			
Signal	Connector	Cable	
	code 5/6	code 2/3	
Supply voltage Ub	Pin 2	BN	
GND	Pin 3	WH	
CAN_H	Pin 4	GN	
CAN_L	Pin 5	YE	
CAN_SHLD	Pin 1	Shield	
	Connect cable shielding to GND		





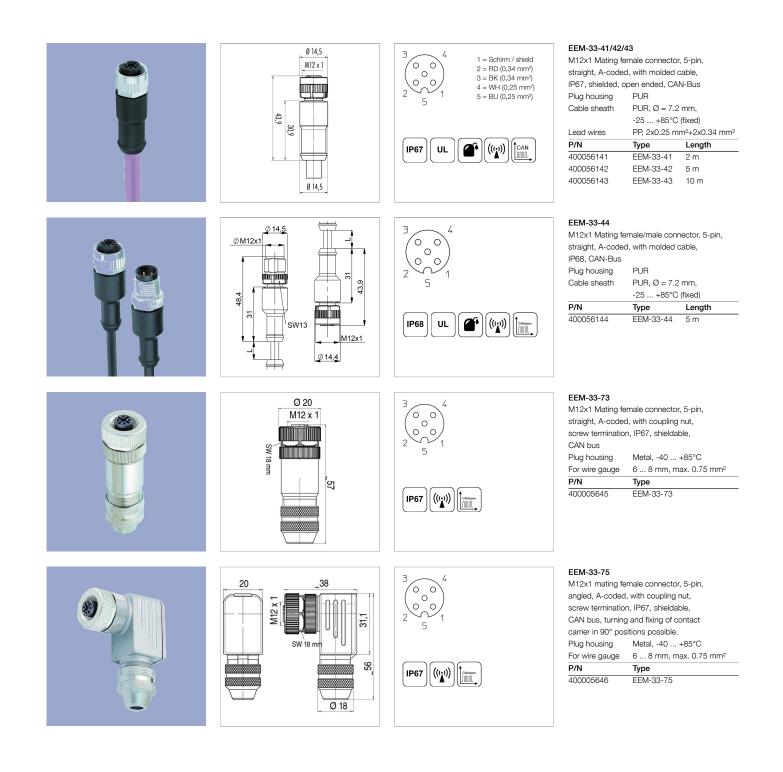
Sensor Mounting



Page 5

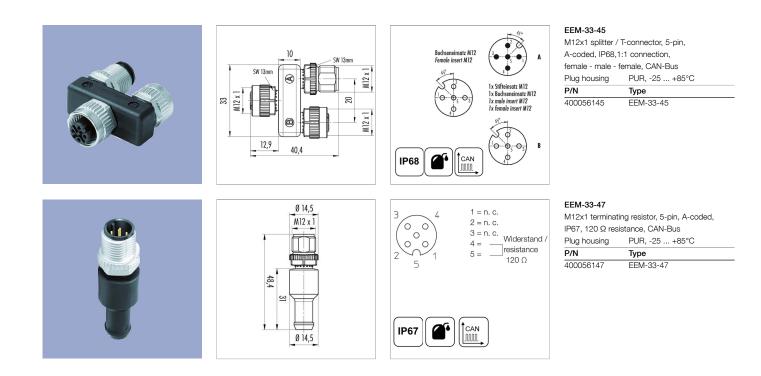


Connector System M12





Connector System M12





IP68

Protection class IP67 DIN EN 60529

Protection class IP68 DIN EN 60529



Very good Electromagnetic Compatibiliy (EMC) and shield systems

Very good resistance to oils, coolants and lubricants



CAN CAN-Bus

UL - approved

