



NOVOHALL Rotary Sensor Non-contacting

RSC-2800 Current Industrial









Special Features

- Non-contacting, magnetic technology
- Measuring range up to 360°
- Available with push-on coupling or marked shaft
- Simple mounting
- Protection class IP54, IP65, IP67
- Long life
- Very small hysteresis
- High resolution 12 bits
- Linearity < ±0.5 %
- Other configurations see separate data sheets

Applications

- Manufacturing Engineering (textile machinery, packaging machinery, sheet metal and wire machinery)
- Automation technology
- Medical engineering

The RSC-2800 sensor utilizes a contactless magnetic measurement technology to determine the measured angle. Unlike conventional Hall sensors, the orientation of the magnetic field is measured. The position information corresponding to the angular position is transmitted via a variety of analog and digital interfaces (see separate data sheets).

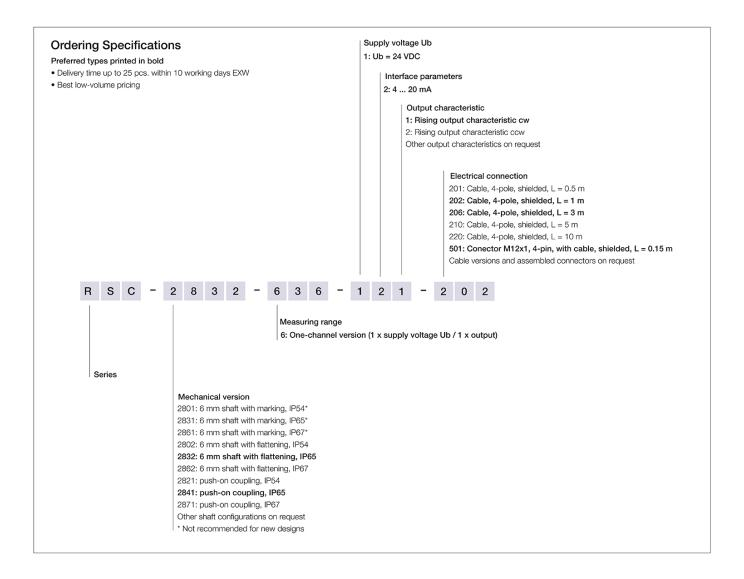
The housing is made of a special high grade temperature-resistant plastic material. Elongated slots allow simplicity in mounting together with ease of mechanical adjustment.

Three shaft options are available, including a push-on coupling option that ensures fast and simple installation.

Description			
Material	Housing: high grade, temperature resistant plastic PPS-GF40/SF50		
	Shaft: stainless steel, X8CrNiS18-9 1.4305		
Mounting	With 2 screws M4 and washers		
Max. fastening torque	max. 180 Ncm		
of mounting screws			
Bearing	Sintered bronze bushing		
Electrical connection	Cable 4x 0.5 mm² (AWG 20), TPE, shielded / Connector M12x1, A-coded with cable L = 0.15 m		
Mechanical Data			
Dimensions	See dimension drawing		
Mechanical travel	360° continuous		
Permitted shaft load	20 N (axial / radial)		
static or dynamic			
Torque	0.15 Ncm (IP54), 0.5 Ncm (IP65), 1.0 Ncm (IP67)		
Weight	approx. 50 g		

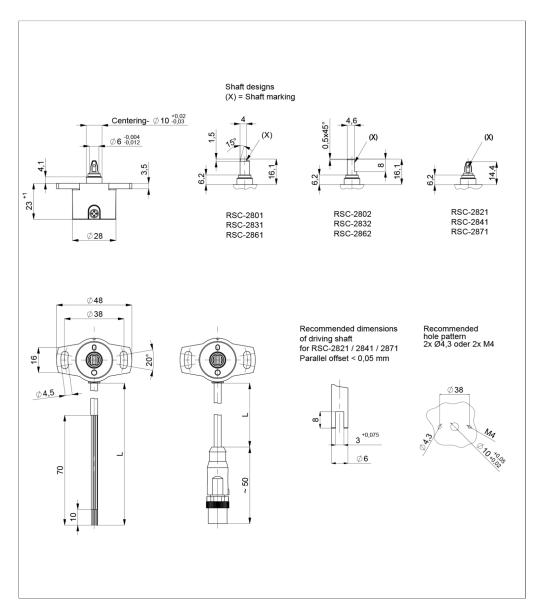


Ordering Specifications





Drawing



CAD data see www.novotechnik.de/en/download/caddata/



When the marking of the shaft is pointing towards the electrical outlet, the sensor output is near the electrical center position.



Technical Data

Туре	RSC-2812
Output signal	4 20 mA
Burden	≤ 500 Ω
Number of channels	1
Update rate	typ. 5 kHz
Measuring range	0 30° up to 0 360° in 10°-steps
Independent linearity	≤ ±0.5 %FS
Resolution	12 bits
Repeatability	≤ ±0.1°
Hysteresis	≤ ±0.1°
Temperature error	Measuring range 30 170°: ≤ ±0.94 %FS, Measuring range > 180°: ≤ ±0.5 %FS
Supply voltage Ub	24 VDC (18 30 VDC)
Current consumption w/o load	typ. 15 mA (typ. 8 mA on request)
Polarity protection	yes (supply lines)
Short circuit protection	yes (output vs. GND and supply voltage)
Insulation resistance (500 VDC)	≥10 MΩ
Environmental Data	
Max. operational speed	800 rpm
Vibration IEC 60068-2-6	$20 \text{ g, } 5 \dots 2000 \text{ Hz, Amax} = 0.75 \text{ mm}$
Shock IEC 60068-2-27	50 g, 6 ms
Protection class DIN EN 60529	IP54 / IP65 / IP67
Operating temperature	-40 +85°C
	-25 +85°C (connector M12)
Life	> 50 Mio. movements (mechanically)
Functional safety	If you need assistance in using our products in safety-related systems, please contact us
MTTF (IEC 60050)	105 years
EMC Compatibility	
EN 61000-4-2 ESD (contact/air discharge)	4 kV, 8 kV
EN 61000-4-3 Electromagnetic fields (RFI)	10 V/m
EN 61000-4-4 Fast transients (burst)	1 kV
EN 61000-4-6 Cond. disturbances (HF fields) 10 V eff.
EN 61000-4-8 Magnetic fields	3 A/m
EN 55011 Noise radiation	Class B

Connection Assignment


Signal	Cable	Connector	
	code 2	code 5	
Supply voltage Ub	GN	Pin 1	
GND	BN	Pin 3	
Signal output	WH	Pin 2	
Do not connect / not assigned	YE	Pin 4	
	Connect cable shielding to GND		



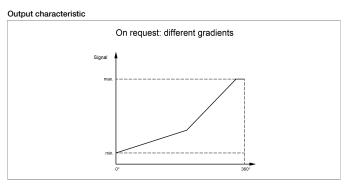


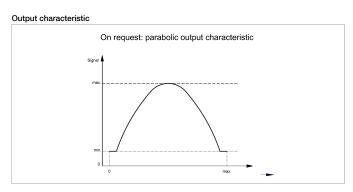
Technical Data Output Characteristics

Output characteristic Signal Messacinital / measuring range a 350° - Messacinital a 350° - measuring range a 350° - meas



On request: trapezoid output characteristic

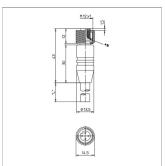


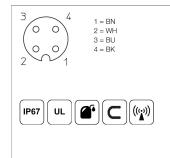




Connector System M12







EEM-33-32/62/97

M12x1 Mating female connector, 4-pin, straight, A-coded, with molded cable, shielded, IP67,

open ended

Lead wires

Plug housing PA

Cable sheath PUR, Ø = max. 6 mm,

-25 ... +80°C (moved) -50 ... +80°C (fixed) PP, 0.34 mm²

 P/N
 Type
 Length

 400005600
 EEM-33-32
 2 m

 400005609
 EEM-33-62
 5 m

 400005650
 EEM-33-97
 10 m

IP67 Protection class IP67 DIN EN 60529

IP68 Protection class IP68 DIN EN 60529



Very good Electromagnetic Compatibiliy (EMC) and shield systems



Very good resistance to oils, coolants and lubricants



Suited for applications in dragchains



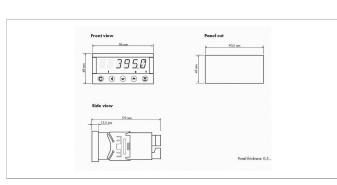
UL - approved





Signal Processing





MAP-4000

Multifunctional measuring device with digital display for direct connection of potentiometric and normalized signals.

- Supply voltage 10...30 VDC, 80...250 VDC or AC
- High accuracy up to 0.1%
- Adjustable supply voltage for sensors 5...24 V
- Temperature coefficient 100 ppm/K
- Optional RS 232, RS 485, analog output, limited switch
- Complete data see separate data sheet MAP-4000



Connecting Options on request



M12 connector

- Customized lengths
- 3-, 4-, 6- and 8-pole versions
- Protection class IP68
- Ordering codes of standard versions see ordering specifications



Molex Mini Fit jr.

- Customized length and lead wires
- 3-, 4- and 6-pole versions
 On request



Tyco AMP Super Seal

- Pin- and bushing housing
- Customized lengths
- 3-, 4- and 6-pole versions
- Protection class IP67
- On request



- Molex Mini Fit jr.

 Customized length and lead wires

 3-, 4- and 6-pole versions



Deutsch DTM 04

- Pin- and bushing housing
 Customized lengths
 3-, 4- and 6-pole versions

- Protection class IP67
- On request



ITT Cannon Sure Seal connector

- Customized lengths
- 3-, 4- and 6-pole versions • Protection class IP67
- On request

