



NOVOHALL Rotary Sensor Non-contacting

RSC-2800 Ratiometric Industrial









Special Features

- Non-contacting, magnetic technology
- Measuring range up to 360°
- Available with push-on coupling or marked shaft
- Simple mounting
- Protection class IP54, IP65, IP67
- Long life
- Very small hysteresis
- High resolution 12 bits
- Linearity < ±0.5 %
- One and multi-channel versions
- Other configurations see separate data sheets

Applications

- Manufacturing Engineering (textile machinery, packaging machinery, sheet metal and wire machinery)
- Automation technology
- Medical engineering

The RSC-2800 sensor utilizes a contactless magnetic measurement technology to determine the measured angle. Unlike conventional Hall sensors, the orientation of the magnetic field is measured. The position information corresponding to the angular position is transmitted via a variety of analog and digital interfaces (see separate data sheets).

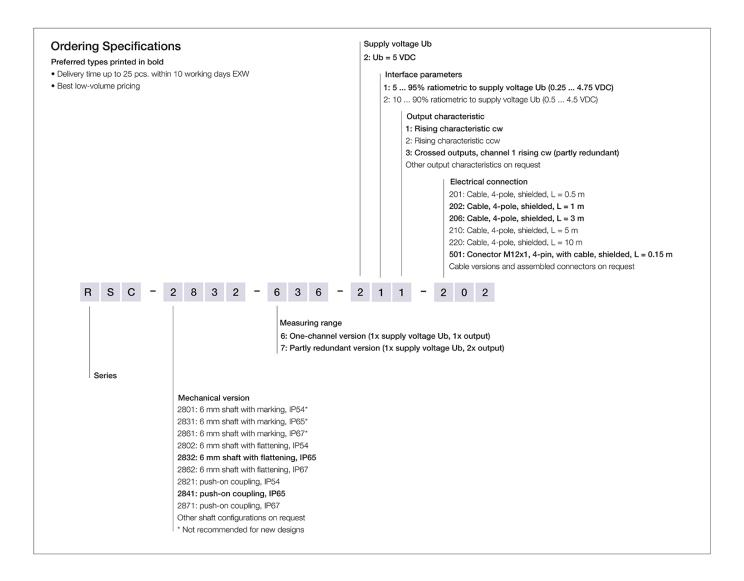
The housing is made of a special high grade temperature-resistant plastic material. Elongated slots allow simplicity in mounting together with ease of mechanical adjustment.

Three shaft options are available, including a push-on coupling option that ensures fast and simple installation.

Description				
Description				
Material	Housing: high grade, temperature resistant plastic PPS-GF40/SF50			
	Shaft: stainless steel, X8CrNiS18-9 1.4305			
Mounting	With 2 screws M4 and washers			
Max. fastening torque	max. 180 Ncm			
of mounting screws				
Bearing	Sintered bronze bushing			
Electrical connection	Cable 4x 0.5 mm² (AWG 20), TPE, shielded / Connector M12x1, A-coded with cable L = 0.15 m			
Mechanical Data				
Dimensions	See dimension drawing			
Mechanical travel	360° continuous			
Permitted shaft load	20 N (axial / radial)			
static or dynamic				
Torque	0.15 Ncm (IP54), 0.5 Ncm (IP65), 1.0 Ncm (IP67)			
Weight	approx. 50 g			

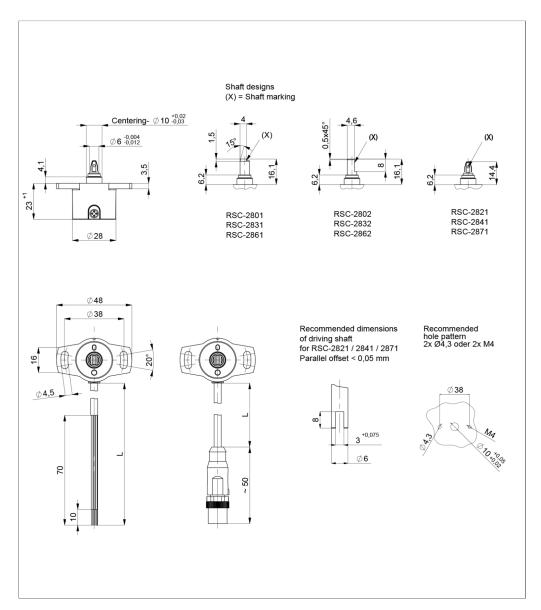


Ordering Specifications





Drawing



CAD data see www.novotechnik.de/en/download/caddata/



When the marking of the shaft is pointing towards the electrical outlet, the sensor output is near the electrical center position.



Technical Data

Туре	RSC-282			
Output signal	ratiometric to supply voltage Ub			
Output signal	5 95% (0.25 4.75 V)			
	10 90% (0.5 4.5 V)			
load	≥1 kΩ			
Number of channels	1/2			
Update rate	typ. 5 kHz			
Measuring range	0 30° up to 0 360° in 10°-steps			
	≤±0.5 %FS			
Independent linearity				
Resolution	12 bits			
Repeatability	≤±0.1°			
Hysteresis	≤±0.1°			
Temperature error	Measuring range 30 170°: typ. ±0.625 %FS, Measuring range > 180°: typ. ±0.31 %FS			
Supply voltage Ub	5 VDC (4.5 5.5 VDC)			
Current consumption w/o load	typ. 15 mA (typ. 8 mA on request)			
Polarity protection	yes (supply lines)			
Short circuit protection	yes (vs. GND and supply voltage Ub)			
Insulation resistance (500 VDC)	≥ 10 MΩ			
Environmental Data				
Max. operational speed	800 rpm			
Vibration IEC 60068-2-6	20 g, 5 2000 Hz, Amax = 0.75 mm			
Shock IEC 60068-2-27	50 g, 6 ms			
Protection class DIN EN 60529	IP54 / IP65 / IP67			
Operating temperature	-40 +85°C			
	-25 +85°C (connector M12)			
Life	> 50 Mio. movements (mechanically)			
Functional safety	If you need assistance in using our products in safety-related systems, please contact us			
MTTF (IEC 60050)	356 years (one-channel) or 210 years (partly redundant, per channel)			
EMC Compatibility				
EN 61000-4-2 ESD (contact/air discharge)	4 kV, 8 kV			
EN 61000-4-3 Electromagnetic fields (RFI)	10 V/m			
EN 61000-4-4 Fast transients (burst)	1 kV			
EN 61000-4-6 Cond. disturbances (HF fields	s) 10 V eff.			
EN 61000-4-8 Magnetic fields	3 A/m			
EN 55011 Noise radiation	Class B			

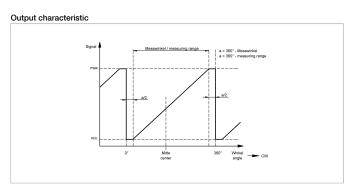
Connection Assignment


Connection Assignment					
Signal	Cable	Connector	Cable	Connector	
	code 2	code 5	code 2	code 5	
	one-channel	one-channel	partly redundant	partly redundant	
Supply voltage Ub	GN	Pin 1	GN	Pin 1	
GND	BN	Pin 3	BN	Pin 3	
Signal output 1	WH	Pin 2	WH	Pin 2	
Signal output 2	-	-	YE	Pin 4	
Do not connect / not assigned	YE	Pin 4	-	-	
	Connect cable shielding to	GND			

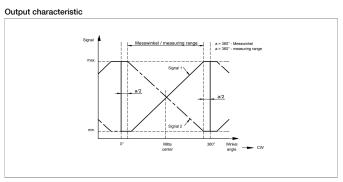


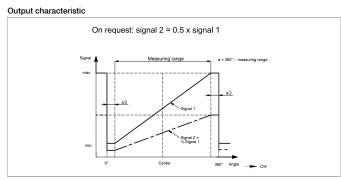


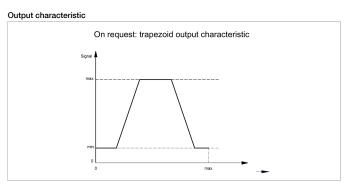
Technical Data Output Characteristics

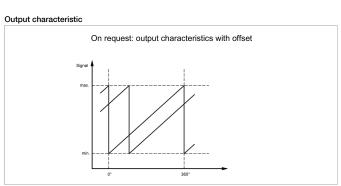


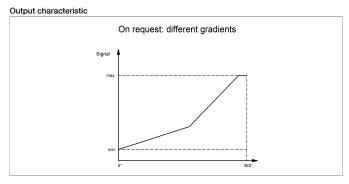


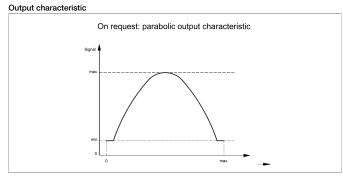








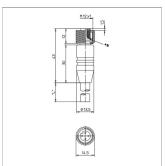


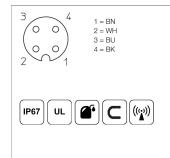




Connector System M12







EEM-33-32/62/97

M12x1 Mating female connector, 4-pin, straight, A-coded, with molded cable, shielded, IP67,

open ended

Lead wires

Plug housing PA

Cable sheath PUR, Ø = max. 6 mm,

-25 ... +80°C (moved) -50 ... +80°C (fixed) PP, 0.34 mm²

 P/N
 Type
 Length

 400005600
 EEM-33-32
 2 m

 400005609
 EEM-33-62
 5 m

 400005650
 EEM-33-97
 10 m

IP67 Protection class IP67 DIN EN 60529

IP68 Protection class IP68 DIN EN 60529



Very good Electromagnetic Compatibiliy (EMC) and shield systems



Very good resistance to oils, coolants and lubricants



Suited for applications in dragchains



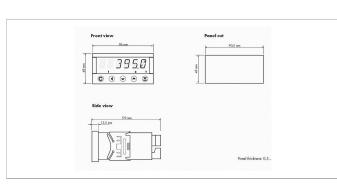
UL - approved





Signal Processing





MAP-4000

Multifunctional measuring device with digital display for direct connection of potentiometric and normalized signals.

- Supply voltage 10...30 VDC, 80...250 VDC or AC
- High accuracy up to 0.1%
- Adjustable supply voltage for sensors 5...24 V
- Temperature coefficient 100 ppm/K
- Optional RS 232, RS 485, analog output, limited switch
- Complete data see separate data sheet MAP-4000



Connecting Options on request



M12 connector

- Customized lengths
- 3-, 4-, 6- and 8-pole versions
- Protection class IP68
- Ordering codes of standard versions see ordering specifications



Molex Mini Fit jr.

- Customized length and lead wires
- 3-, 4- and 6-pole versions
 On request



Tyco AMP Super Seal

- Pin- and bushing housing
- Customized lengths
- 3-, 4- and 6-pole versions
- Protection class IP67
- On request



- Molex Mini Fit jr.

 Customized length and lead wires

 3-, 4- and 6-pole versions



Deutsch DTM 04

- Pin- and bushing housing
 Customized lengths
 3-, 4- and 6-pole versions

- Protection class IP67
- On request



ITT Cannon Sure Seal connector

- Customized lengths
- 3-, 4- and 6-pole versions • Protection class IP67
- On request

