



# novotechnik Siedle Group

#### NOVOTURN Multiturn Sensor Non-contacting

RSM-2800





CE

#### **Special Features**

- Non-contacting, magnetic
- Long life
- Measuring range 5040° or 5760° (14 or 16 turns)
- True-Power-On system: counts turns even when not powered. Patented non-volatile technology does not require gears or
- batteries
- Available with push-on coupling or marked shaft
- Easy mounting
- Protection class IP54 up to IP67
- Resolution up to 18 bits
- $\bullet$  Linearity up to ±0,03 %
- Other configurations see separate data sheets

#### Applications

- Mechanical engineering
- Mobile machinery
- Driveline or steering systems
- Wire-actuated encoders
- Gate drives
- Motor sports

Multiturn sensors that use the GMR technology (giant magneto resistance), provide absolute position values, do not require any reference signals and need no power supply or buffer battery for detecting the revolutions. The fact that rotations are detected even unpowered and the sensor does not lose its position information during a power failure, makes the RSM-2800 with its diameter of only 28 mm an extremely compact real True-Power-On rotary sensor.

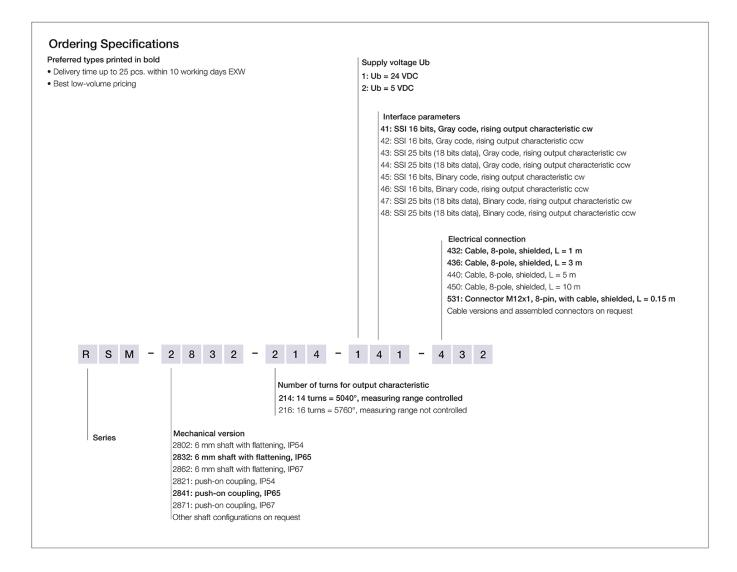
The sensor operates magnetically and thus contactless allowing an extremely long life.

The sensor is able to detect angular positions over up to 16 revolutions with a high resolution up to 18 bits.

Material	Housing: high grade, temperature resistant plastic PPS-GF40/SF50			
	Shaft: stainless steel, X8CrNiS18-9 1.4305			
Mounting	With 2 screws M4 and washers			
Fastening torque of mounting	max. 180 Ncm			
Bearing	Sintered bronze bushing			
Electrical connection	Cable 4x 2x 0.25 mm <sup>2</sup> (AWG 24), TPE, shielded / Connector M12x1, A-coded with cable L = 0.15 m			
Machanical Data				
Mechanical Data Dimensions	See dimension drawing			
Dimensions	See dimension drawing 360° continuous			
Dimensions Mechanical travel	5			
Dimensions Mechanical travel Permitted shaft load	360° continuous			
	360° continuous			

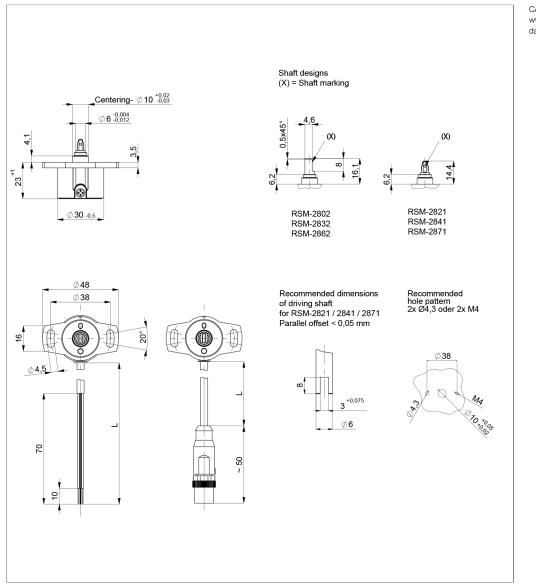


#### Ordering Specifications





## Drawing



CAD data see www.novotechnik.de/en/download/caddata/



When the marking of the shaft is pointing towards the electrical outlet, the sensor output is located on an integer turn position.



## **Technical Data**

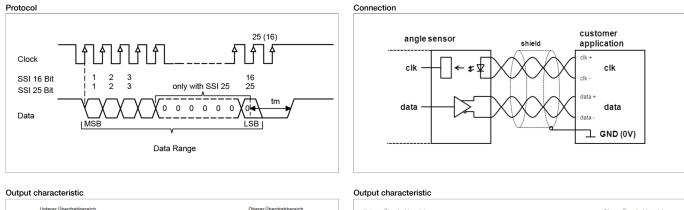
Туре	RSM-28214	RSM-28224
Measuring range	14 turns = 5040°, measuring range controlled	
	16 turns = 5760°, measuring range not controlled	
Protocol	SSI 16 and 25 bits	
Coding	Gray, Binary	
Inputs	RS-422 compatible, CLK lines via optocoupler galvanically isolated	
Monoflop time (tm)	20 ±1 µs	
Update rate (internal)	1 kHz	
Absolute linearity	14 turns: ≤ ±0,036 %FS	
	16 turns: ≤ ±0,031 %FS	
Repeatability	≤ ±0.5°	
Hysteresis	$\leq \pm 1^{\circ}$	
Temperature error	±0.1 %FS	
Supply voltage Ub	24 VDC (10 32 VDC)	5 VDC (4.5 5.5 VDC)
Current consumption w/o load	typ. 10 mA	typ. 20 mA
Polarity protection	yes (supply lines and outputs)	
Short circuit protection	yes (vs. GND, max. 1 min.)	yes (vs. GND and supply voltage Ub, max. 10 min.)
Ohmic load at outputs	≥ 120 Ω	
Max. clock rate	100 kHz	
Insulation resistance (500 VDC)	≥ 10 MΩ	
Environmental Data		
Max. operational speed	800 rpm	
Vibration IEC 60068-2-6	20 g, 5 2000 Hz, Amax = 0.75 mm	
Shock IEC 60068-2-27	50 g, 6 ms	
Protection class DIN EN 60529	IP54 / IP65 / IP67	
Operating temperature	-40 +85°C	
	-25 +85°C (connector M12)	
Insensitivity to magnetic DC fields	< 15 mT	
Life	> 50 Mio. movements (mechanically)	
MTTF (IEC 60050)	173 years	179 years
EMC Compatibility		
EN 61000-4-2 ESD (contact/air discharge)	4 kV, 8 kV	
EN 61000-4-3 Electromagnetic fields (RFI)	10 V/m	
EN 61000-4-4 Fast transients (burst)	1 kV	
EN 61000-4-6 Cond. disturbances (HF fields	s) 10 V eff.	
EN 61000-4-8 Magnetic fields	30 A/m	
EN 55016-2-3 Radiated disturbances	Industrial and residential area	
Connection Assignment		
Signal	Cable	Connector
	code 4	code 5
Supply voltage Ub	WH	Pin 1

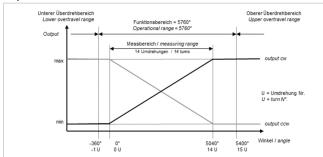
	code 4	code 5
Supply voltage Ub	WH	Pin 1
GND	BN	Pin 2
CLK -	GN	Pin 3
CLK +	YE	Pin 4
Data -	GY	Pin 5
Data +	PK	Pin 6
Do not connect	BU	Pin 7
Do not connect	RD	Pin 8
	Connect cable shielding to GND	

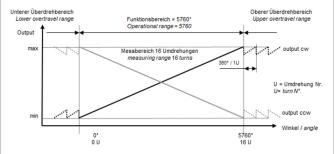




#### Technical Data Output Characteristics

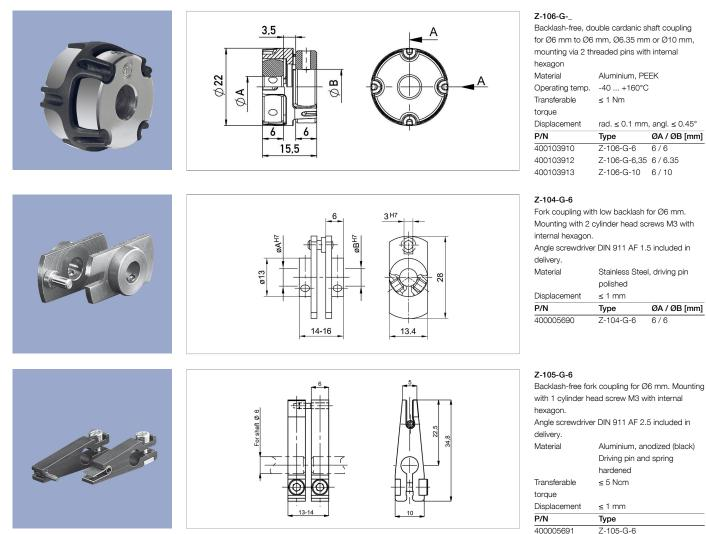








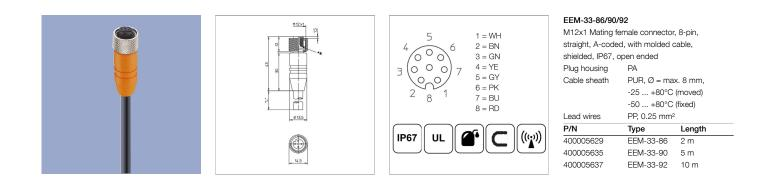
## Sensor Mounting



7-105-G-6



#### **Connector System** M12





Protection class IP67 DIN EN 60529





Very good Electromagnetic Compatibiliy (EMC) and shield systems

Very good resistance to oils, coolants and lubricants



CAN CAN-Bus

UL - approved





## **Connecting Options** on request



#### M12 connector

- Customized lengths
- 3-, 4-, 6- and 8-pole versions

Tyco AMP Super Seal

Customized lengths

 Protection class IP67 • On request

- Protection class IP68 Ordering codes of standard versions
- see ordering specifications



#### Molex Mini Fit jr.

- Customized length and lead wires
- 3-, 4- and 6-pole versions
  On request

• Pin- and bushing housing • 3-, 4- and 6-pole versions

- Molex Mini Fit jr. Customized length and lead wires 3-, 4- and 6-pole versions
- On request



#### Deutsch DTM 04

- Pin- and bushing housing
  Customized lengths
  3-, 4- and 6-pole versions
- Protection class IP67
- On request



Page 8

- ITT Cannon Sure Seal connector
- Customized lengths
- 3-, 4- and 6-pole versions Protection class IP67
- On request